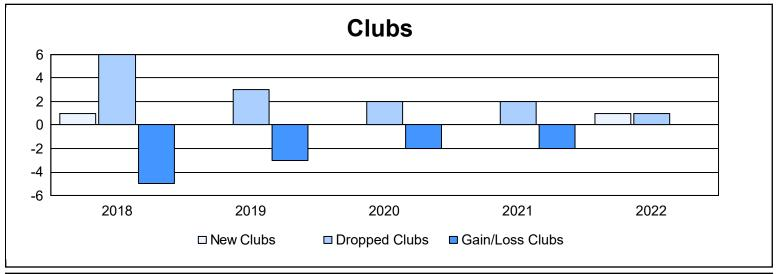
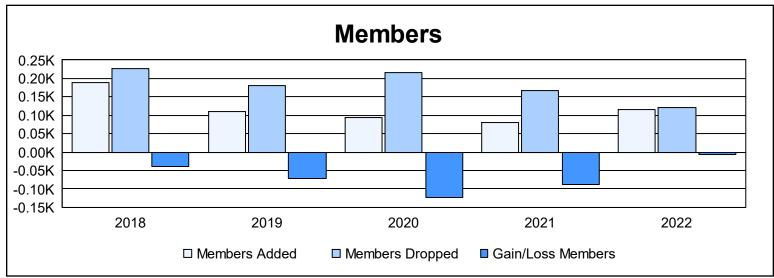
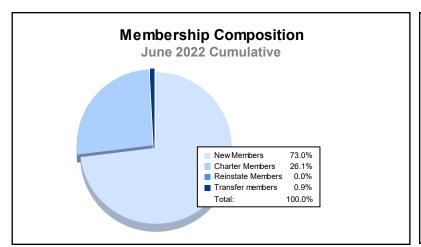
District 332 C

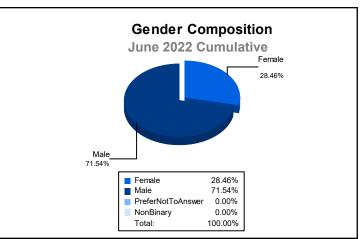
As of June 2022 Cumulative

Year	New Clubs	Dropped Clubs	Gain/ Loss Clubs	New Members	Charter Members	Reinstate Members	Transfer Members	Total Member Added	Total Members Dropped	Gain/ Loss Members
2017-2018	1	6	-5	125	50	4	11	190	228	-38
2018-2019	0	3	-3	92	0	2	16	110	182	-72
2019-2020	0	2	-2	88	0	0	5	93	215	-122
2020-2021	0	2	-2	72	3	4	1	80	168	-88
2021-2022	1	1	0	84	30	0	1	115	122	-7
Average	0	3	-2	92	17	2	7	118	183	-65









MBR0065 Page 2 of 2 9/12/2022 2:34:36PM